

Optistat

Automated & Compact Optical Cryostats for Spectroscopy

Key Features

- ✓ Excellent temperature control
- ✓ Fully automated
- ✓ Fast cooldown times
- ✓ User exchangeable window options
- ✓ Wide temperature ranges
- ✓ Most economic running costs
- ✓ Solid, powder & liquid samples

Key Applications

- ✓ FTIR spectroscopy
- √ THz spectroscopy
- ✓ UV/visible reflectivity & absorption
- ✓ Photo/Electroluminescence
- Raman scattering
- ✓ Electrical transport measurements
- ✓ Ultrafast spectroscopy



andor.oxinst.com

Introducing our Optical Cryostat Range

Our easy to use, compact and efficient Optistat cryostats offer a wide range of options to suit most spectroscopy applications. They provide a wide temperature range (from 2.2 K up to 500 K) while providing excellent optical access. The Optistat model of choice will depend on the base temperature, cooling technology and sample environment required for your experiments.

The Optistat System

✓ Full system integration and control

All systems are fully configured to provide optimum cryogenic performance. Sample holders are included for both reflection and transmission experiments. Where applicable, cuvette holders are available for powdered and liquid samples.

An extensive range of interchangeable windows are available for spectroscopy from near ultraviolet to extreme infrared, providing flexibility and adaptability for current and future applications.

✓ Intelligent cryogenic environmental controller

The MercuryiTC intelligent temperature controller combines multiple instruments into one, allowing for accurate temperature control at the heat exchanger and automated gas flow control. Plug and play expansion cards for additional sensor and heater channels, proportional integral derivative (PID) loops, stepper motor control and communication cards allow for full customisation. All functions can be accessed through the touch screen front panel, remotely or integrated into your own software scripts.





	Optistat Model					
	DN		CF [‡]		Dry [‡]	
	DN-X	DN-V	CF-X	CF-V	TLEX	BLV
Temperature range	77.2 – 500 K	77.2 – 500 K	2.2 – 500 K*	2.3 – 500 K*	< 4 - 300 K**	< 3 - 300 K**
Cooling technology	Nitrogen only	Nitrogen only	Helium or Nitrogen	Helium or Nitrogen	Cryofree [®]	Cryofree®
Sample environment	Static exchange gas	Vacuum	Static exchange gas	Vacuum	Static exchange gas	Vacuum
Temperature stability (period)	±0.1 K (10 min)					
Maximum sample space		20 mm Ø		30 mm x 58 mm	20 mm Ø	40 mm x 50 mm
Sample holder dims	19 mm x 30 mm	20 mm x 50 mm	19 mm x 30 mm	20 mm x 50 mm	119 mm x 30 mm	20 mm x 50 mm
Cooldown time from room temperature	20 n	nins	10 r	nins	6 hrs	<2.5 hrs (200), <3 hrs (12P)
Vibration	n/a <0.1 μm***		um***	<10 μn	n RMS	
Customer wiring	10 DC			24 DC	20 DC (200), 12 DC (12P)	

⁺ Lower temperature depends on pump selection.

¹Lowest temperature achieved with window blanks fitted. Final base temperature will vary with number of windows and materials fitted.

^{* *} Base temperature with rotary pump option


^{**} Base temperature with blanked window ports

^{***} Typical, in conjunction with local vibration mitigation practices

Application Focus

Infrared/FTIR/THz Spectroscopy

Infrared and Terahertz spectroscopy, widely used for polymer research, inorganic chemistry, pharma or drug related research, as well as solid state and semiconductor physics, can be studied with the use of CaF₃, ZnSe or TPX windows fitted to the Optistat range of cryostats. Since the Optistat windows are userchangeable, this allows for a great level of versatility across a wide range of transmission wavelengths.




Raman Spectroscopy

The Optistat range allows for Raman analysis of a wide range of materials including gases, liquids, and solids. Highly complex materials such as biological organisms and human tissue can also be analysed by Raman spectroscopy using the sample-in-exchange gas models and range of sample holders.


Ultraviolet-Visible Spectroscopy

Ultraviolet-visible spectroscopy or UV/VIS refers to absorption spectroscopy or reflectance spectroscopy in the ultraviolet-visible spectral region. Optistat systems are available with a wide range of window materials, including Spectrosil B/WF for UV/Vis wavelengths



Photoluminescence

Photoluminescence (PL) is commonly used for investigating semiconductors that can be studied at room temperature. At low temperatures, spectral lines are sharper and more intense, revealing more structure. The wide range of temperatures offered by the Optistat range allow for the detection of excitations normally masked by the high thermal phonon background at room temperature.



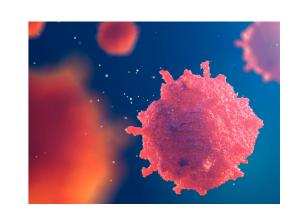
Photoreflectance

Photoreflectance (PR) is a very sensitive optical probe method on the electronic structure of semiconductors, especially for the bandedge structure and discrete level in the band gap. Through a modulated laser pump, the reflectance signal of the sample responds sharply at critical points around the band edge and in the band gap. An Optistat cryostat provides a wider temperature range allowing for the extraction of more supplementary information such as ionisation energy.



Fluorescence Spectroscopy

Fluorescence spectroscopy, analyses fluorescence from a sample, and is a popular application for the Optistat DN/CF range. With the fast sample change in the sample-in-exchange gas cryostats, they can be used in physics, biochemical, medical, and chemical research fields for analysing organic compounds. Many companies also offer compartment adaptors for their spectrometers to interface with the Optistat range of cryostats.





Optistat DN

Easy to use Nitrogen Bath Cryostats

This nitrogen cryostat is ideal for experiments which require 77.2 K base temperature with a small footprint, simple operation and excellent optical access to your samples.

Features	Benefits
Superb temperature control	 ✓ Wide temperature range: from 77.2 K to 500 K.•¹ ✓ Economical use of cryogens with long hold times at 77 K >15 hrs. ✓ Full PID control allowing for accurate target temperatures, defined ramp rates and elimination of overshoot.
Superb optical access	 ✓ Superb optical access (f/1) for measurements requiring light collection. ✓ Optimised clear beam throughput (15/35 mm diameter aperture for X and V configurations respectively) allows a large illumination area for measurements involving the detection of low intensity light.
Compact	 Compact size allowing easy integration into commercial spectrometers.
Great connectivity	Electrical measurements via 10-pin electrical feed wire to heat exchanger.
Versatile	✓ Wide range of sample holders and sample rods, including fixed, simple and precise height and rotate adjust.

Specifications	Specifications DN-X	
Sample environment	Exchange gas	Vacuum
Temperature range	77.2 - 500 K•¹	77.2 - 500 K
Temperature stability (period)	+/-0.1 K (measured over 10 mins)	
Maximum sample space	20 mm diameter	20 mm diameter
Sample holder dimensions	19 mm wide x 30 mm long	20 mm wide x 50 mm long
Cool down from ambient to 77.2 K	20 mins	
Liquid Nitrogen capacity	1.2 L	
Hold time at 77 K	>15	hrs

Creating the Optimum Product for you

Step 1.

Build your Cryostat

Select from the following options to build your specific product order code. Example code shown.

OS-DN-X3-0-100



OS-DN-[]]- []			
Cryogen	Code		
Liquid Nitrogen	DN		
Sample Environment (Max temp)	Code		
Sample in exchange gas (300 K)	Х3		
Sample in exchange gas (500 K)	X5		
Sample in Vacuum (500 K)	V5		
Transfer Line	Code		
NA	0		
Wiring	Code		
10 DC wires (10 pin)	100		
10 DC wires + 2 Coax cables*	102		

^{*} X models only [†]V models only

Fast-track Configurations

OS-DN-X3-0-100

4 x Spectrosil WF windows fitted radially

OS-DN-V5-0-100

2 Coax cables

4 x Spectrosil WF windows fitted radially

002

Step 2.

Add standard controller, please see page 14 for additional controller options.

Description	Order Code
Mercury iTC Controller (Base unit). Inc. 1 x sensor/heater PID control loop	MERC-ITC-000

Steps 3 & 4

Accessories

A full range of accessories suitable for your cryostat are available on page 12.

Window Options

Every cryostat is supplied with 4 x Spectrosil WF windows, fitted radially, and 1 x blank fitted axially. All windows are user changeable. A selection of window materials with varied transmission properties are available. Please see the Windows information on page 16.

Optistat CF

Compact and Efficient Continuous-Flow Helium Cryostats

With the lowest helium consumption on the market, Optistat CF is ideal for a wide temperature range while providing excellent optical access to your samples.

Features	Benefits
Superb temperature control	 ✓ Wide temperature range: from 2.2 K to 500 K.•¹ ✓ Offering the most efficient use of helium with 0.45 L/hr for the CF-V and 0.55 L/hr for the CF-X, lowering the overall cost of ownership. ✓ Full PID control allowing for accurate target temperatures, defined ramp rates and elimination of overshoot.
Superb optical & sample access	 Superb optical access (f/0.9-f/1.0) for measurements requiring light collection in sensitive samples, with less laser power. Optimised clear beam throughput allows a large illumination area for measurements involving the detection of low intensity light. Quick sample change in less than 5 minutes via top-loading sample probe (CF-X).
Compact	 Compact size allowing easy integration into commercial spectrometers.
Great connectivity	 Electrical measurements via 10-pin electrical feedthroughs and optional miniature coax cables to the pins above the sample position.

Specifications	Optistat CF-X 'pull' mode	Optistat CF-X 'push' mode	OptistatCF CF-V 'pull' mode	OptistatCF CF-V 'push' mode
Sample environment	Exchange gas		Vacuum	
Temperature Range	2.3-500 K	4.2-500 K	2.3-500 K	4.2-500 K
Temperature stability (period)	+/-0.1 K (measured over 10 mins)			
Maximum sample space	20 mm diameter		30 mm wide x 58 mm long	
Sample holder dimensions	19 mm wide x 30 mm long		20 mm wide x 50 mm long	
Cool down from ambient to 4.2 K	25 min		10 min	
Sample change time	<5 min		60 min	

Creating the Optimum Product for you

Step 1.

Build your Cryostat

Select from the following options to build your specific product order code. Example code shown.

OS-HE-X3-612-100-LV



Fast-track configurations

OS-HE-X3-612-100-

4 x Spectrosil WF windows fitted radially

OS-HE-V5-712-100 -

4 x Spectrosil WF windows fitted radially

Cryogen	Code
Helium	HE
Sample Environment (Max temp)	Code
Sample in exchange gas (300 K)	Х3
Sample in exchange gas (500 K)	X5
Sample in Vacuum (500 K)	V5
Transfer Line	Code
LLT600 90° 1.2 m flex – Manual	612
LLT650 90° 1.2 m flex – Automated	652
LLT700 180° 1.2 m flex – Manual	712
LLT750 180° 1.2 m flex – Automated	752
Wiring	Code
10 DC wires (10 pin)	100
10 DC wires + 2 Coax cables	102
10 DC wires + 4 Coax cables*	104
Pump Voltage	Code
High voltage – 220/240 V 50 Hz	HV
Low voltage - 110/120 V 60 Hz	LV
*V5 (CF-V) only	

Step 2.

Add standard controller, please see page 14 for additional controller options.

Description	Order Code
Mercury iTC Controller (Base unit). Inc. 1 x sensor/heater PID control loop	MERC-ITC-000

Steps 3 & 4

Accessories

A full range of accessories suitable for your cryostat are available on page 12.

Window Options

Every cryostat is supplied with 4 x Spectrosil WF windows, fitted radially, and 1 x blank fitted axially. All windows are user changeable. A selection of window materials with varied transmission properties are available. Please see the Windows information on page 16.

Optistat Dry

Shining a new Light on Optical Spectroscopy

Optistat Dry – 3 K Cryofree® cryostat, for a wide range of spectroscopy applications. Ideally suited for UV/VIS, Raman, FTIR, Fluorescence, Photoluminescence, Micro-PL, Terahertz, Microscopy and Electroluminescence.

Features	Benefits
Superb temperature control	 ✓ Wide sample temperature range from < 3 K to 300 K. ✓ Low vibration when used in conjunction with the supplied stand, typically less than 10 µm RMS.
Superb optical access	 Optimised optical access with f/1 in radial directions allows a large illumination area for measurements involving the detection of low intensity light. Large sample space enables studies of samples with a wide range of different geometries and sizes. Adjustable system height to align with experimental optics. No need to realign the optics after each sample change.
Versatile	 ✓ Water and air-cooled compressors available. ✓ Compatible with all optical benches: the optional support stand has feet matching both imperial and metric fixings.
Simple to use	 No liquid cryogen required. Easy sample loading via load port (BLV) or sample tube (TLEX). Quick and easy to change windows in your laboratory to suit different wavelengths. Easy electrical connections to your samples. Upgradeable, flexible wiring options.

Specifications	Dry-TLEX	Dry-BLV
Sample environment	Exchange gas	Vacuum
Temperature range	< 4 – 300 K•³	< 3 – 300 K•³
Temperature stability (period)	+/-0.1 K (measured over 10 mins)	
Maximum sample space	20 mm diameter	40 mm dia x 50 mm tall
Cold head cooling power	0.2 W at 4.2 K (60 Hz) 0.16 W at 4.2 K (50 Hz)	
Cool down from ambient to 4.2 K	6 hrs	2.5 hrs (200) 3.0 hrs (12P)
Sample change time	5 mins (45 mins to base T)	4-5 hrs
Vibration	<10 μm RI	MS typical

Creating the Optimum Product for you

Step 1.

Build your Cryostat

Select from the following options to build your specific product order code. Example code shown.

OS-DRY-X3-AC-240-CN



Cryogen	Code
Dry - Cryofree	DRY
Sample Environment (Max temp)	Code
TLEX-Top Loading in EXchange gas (300 K)	Х3
BLV - Bottom Loading in Vacuum (300 K)	V3
Compressor	Code
Water cooled	WC
Air cooled	AC
Wiring	Code
24 DC wires (24 pin Fischer)*	240
20 DC wires (D-connector)**	200
12 DC wires (PCB style puck)**	12P
Voltage	Code
240 V, 50 Hz (UK/EU)	UK
208 V, 60 Hz (US)	US
200 V, 50 Hz (CN)	CN
*X models only (standard), **V models only	

The Optistat Dry product is supplied with a fully configured MercuryiTC temperature controller as part of the cryostat package. This is configured to monitor cryo-cooler stages and monitor/control temperature at the heat exchanger (BLV) or heat exchanger and sample rod (TLEX). No additional configuration codes are required.

Steps 3 & 4

Step 2.

Accessories

A full range of accessories suitable for your cryostat are available on page 12.

Window Options

Every cryostat is supplied with 4 x Spectrosil WF windows, fitted radially, and 1 x blank fitted axially. All windows are user changeable. A selection of window materials with varied transmission properties are available. Please see the Windows information on page 16.

10 11

Sample Holders &

Accessories	Optistat						
	DN		C	CF	Dry		
Sample Holders - Description	DN-X	DN-V	CF-X	CF-V	TLEX	BLV	
Sample rod	•	0	•	0	•		
Reflection sample holder	•	•	•	•	•	• (200)	
Transmission sample holder (with aperture)	•	•	•	•	•	• (200)	
Cuvette holder for sample rod	•	0	0	0	0		
Height adjust and rotate sample rod	0		0	\oint 	0		
Precision height adjust and rotate sample rod	0		0		\otimes		
Vacuum 45° reflection sample holder	\Q	\oldot	0	\oldot	\otimes	0 (200)	
Vacuum 90° reflection sample holder			0		\otimes	0 (200)	
Cu blade with 12 sprung pins	\oldot	0	0	\oldot	0	• (12P)	
Reflection sample puck	0	0	0	0	0	• (12P)	
Transmission sample puck	\oldot		0		\otimes	• (12P)	
Fused silica cuvette	0		0		0		
Accessories - Description							
Turbo station (turbo pump)	0	0	0	0	0	0	
40 m³ rotary pump (all He options)	\oldot	0	0	0	0	\otimes	
Nitrogen sidearm (nsa)	0	0	0	0	0		
Rectangular tail	0	0	0	0	0	0	

lacktriangle Provided as standard, \bigcirc Optional order, \bigcirc Not available

Controller Options

Our systems are supplied with a MercuryiTC temperature controller with one sensor/heater PID loop as standard. Additional options are available to order.

Features

- ✓ Supports all standard cryogenic sensors (ruthenium oxide, cernox, silicon diodes, platinum, thermocouple and RhFe).
- Heater output up to 80 W per channel.
- ✓ Configurable constant voltage or constant current excitation.



Expandable

Customisation is possible through the addition of plug and play expansion cards. The controller features 9 expansion slots (8 multi-function slots and a dedicated GPIB slot) which can be used to extend its capability

Expansion cards include additional temperature sensor inputs and heater outputs, pressure transducer inputs, stepper motor drive allowing gas flow regulation and efficient use of liquid helium in flow cryostats and cryogen level metering of both helium and nitrogen.

System control

The intuitive touch screen user interface facilitates easy monitoring, control and configuration of your experimental system.

- ✓ Easy connection to your Mercury instrument via multiple remote interfaces: Ethernet, GPIB, serial or USB.
- ✓ Easy integration within your data acquisition programs and direct and remote control of the cryogenic and superconducting magnet system.
- ✓ Consistent rear panel connections for easy system upgrades.



Ordering

Description	Order Code
Mercury iTC Controller (Base unit). Inc. 1 x sensor/heater PID control loop	MERC-ITC-000
Controller + GPIB Card	MERC-ITC-00G
Controller + Additional Heater Card	MERC-ITC-OOH
Controller + Additional Sensor Card	MERC-ITC-OOS
Controller + GPIB/Sensor cards	MERC-ITC-OGS
Controller + Heater/GPIB cards	MERC-ITC-OHG
Controller + Heater/Sensor cards	MERC-ITC-OHS
Controller + Heater/Sensor/GPIB cards	MERC-ITC-HGS

Power Supply Requirements:

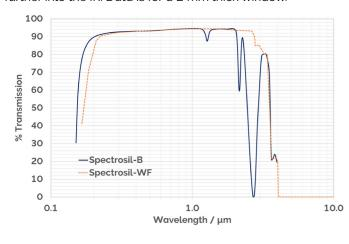
Mercury Temperature Controller iTC power supply				
Mains supply voltage	100 to 240 VAC			
Mains supply frequency	50 to 60 Hz			
Maximum supply power	650 W			
Maximum supply power	+/- 10% of nominal voltage			
Gas Flow Pump Helium and Nitrogen Flow Cryostats:				
Mains supply voltage	120 to 240 VAC			
Mains supply frequency	50 to 60 Hz			
Max power consumption	370 W			

Compressors (Optistat Dry only)						
Туре	Frequency	1-phase electrical power	Power required			
Air cooled	50 Hz	200 V ~ (±5%) 220 V ~ (±5%) 230 / 240 V ~ (±5%)	3.0 kW 15.5 A full load at ~200 V. 60 A starting current. 73 A locked-rotor current.			
	60 Hz	220 / 240 V ~ (±10%)	3.4 kW 16.0 A full load at ~220 V.60 A starting current.73 A locked-rotor current.			
Water cooled	50 Hz	200 V ~ (±5%) 220 V ~ (±5%) 230 / 240 V ~ (±5%)	2.6 kW 13.0 A full load at ~200 V. 58 A starting current. 68 A locked-rotor current.			
	60 Hz	208 / 240 V ~ (±5%)	3.0 kW 15.5 A full load at ~200 V. 58 A starting current. 68 A locked-rotor current.			

Windows

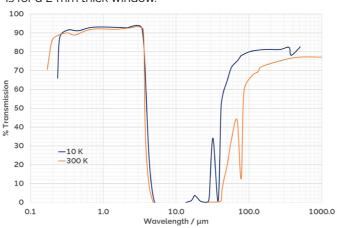
Spectrosil B & WF

Spectrosil B is a synthetic vitreous silica. The material itself is not birefringent and standard strain-relieved low temperature window mounts ensure that Spectrosil B windows do not affect polarised light. It is an excellent material for filtering out the near-mid IR room temperature thermal radiation, resulting in a low thermal load on the cryostat. Spectrosil WF is a water free synthetic vitreous silica, its transmission range extends further into the IR. Data is for a 2 mm thick window.



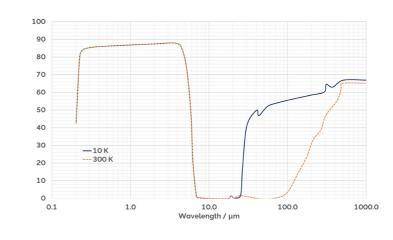
Crystalline Quartz

Crystalline quartz is a window for the visible and near IR. It exhibits a strong temperature dependence in the far IR. At temperatures below 80 K the transmission is greater than 70% for wavelenaths above 80 um. This material may be used as a cold inner window for far IR applications. Crystalline quartz is birefringent and is available cut with the z-axis normal to the window to reduce polarisation effects. The transmission data is for a 2 mm thick window.



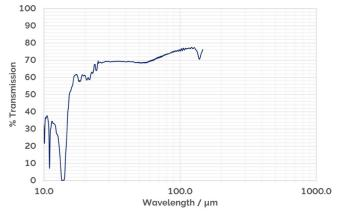
Sapphire

Sapphire is an alternative window for visible and near IR applications. It is the only window which may be used at high temperatures (up to 500 K). At temperatures below 80 K the transmission of sapphire increases in the extreme IR region. This effect allows sapphire to be used as a cold inner window for IR measurements. Sapphire is birefringent. The transmission data is for a 2 mm thick window.



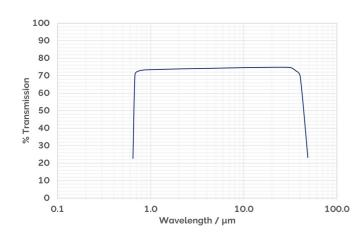
Polythene

Polythene is a polymer which may be used in the extreme IR. The material is porous to helium gas above 100 K. The transmission data is for a 1 mm thick window.



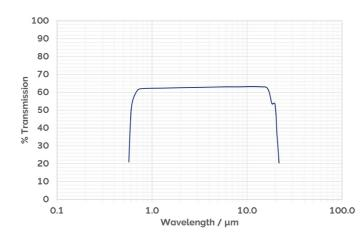
KRS-5

KRS-5 (Thallium Bromide-Thallium Iodide) is a useful window for the mid IR. The complex nature of the cold window mount and the necessity to make it vacuum tight results in the clear access diameter being reduced by 2 mm when compared with other materials. The material is toxic and should be handled with care.



Zinc Selenide

Zinc selenide is a reliable cryogenic window for the mid IR. Care should be taken with handling as it is toxic and scratches easily. The transmission data is for a 2 mm thick window.

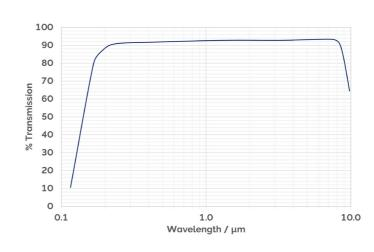


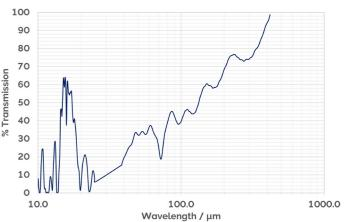
Calcium Fluoride

Calcium fluoride may be used in the near and mid IR. It cannot Mylar™ is a polyester film. Standard windows are 125 µm be used as a cold inner window due to its mechanical and thermal properties. The transmission data is for a 2 mm thick window.

Mylar™

thick and may be used as a cryogenic window in the extreme IR. Mylar is porous to helium gas above 100 K.





16 17

Windows

	Optistat					
	DN		CF		Dry	
Description	DN-X Outer/Inner	DN-V Outer	CF-X Outer/Middle/ Inner	CF-V Outer/Middle	TLEX Outer/Middle/ Inner	BLV Outer
Spectrosil WF	●/●	•	●/●/●	●/●	●/●/●	•
Spectrosil B	0/0	0	0/0/0	0/0	0/0/0	0
Sapphire	0/0	0	0/0/0	0/0	0/0/0	0
High temperature sapphire window with Cu gasket (external) and Spectrosil B (internal)	⊗/0	NA	0/0/0	NA	NA	NA
Crystalline quartz	0/0	0	0/0/0	0/0	0/0/0	0
Calcium fluoride	0/0	0	0/0/0	0/0	0/0/0	0
KRS-5	0/0	0	0/0/0	0/0	0/0/0	0
Zinc selenide	0/0	0	0/0/0	0/0	0/0/0	0
Polythene	0/0	0	0/0/0	0/0	0/0/0	0
Blanks	0/0	0	0/0/0	0/0	0/0/0	0

\bullet $\;$ Provided as standard, $\; \circ \;$ Optional order, $\; \circ \;$ Not available

Mylar & Aluminised Mylar , Diamond, Beryllium and other windows are available through our Customer Special Request process, Please ask your Andor sales representative for information.

Order Today

Need more information? At Andor we are committed to finding the correct solution for you. With a dedicated team of technical advisors, we are able to offer you one-to-one guidance and technical support on all Andor products. For a full listing of our local sales offices, please see: andor.com/contact

Our regional headquarters are:

Europe

Belfast. Northern Ireland Phone +44 (28) 9023 7126 Fax +44 (28) 9031 0792

North America

Concord, MA, USA Phone +1 (860) 290 9211 Fax +1 (860) 290 9566

Japan

Tokyo Phone +81 (3) 6732 8968 Fax +81 (3) 6732 8939

China

Beijing Phone +86 (10) 5884 7900 Fax +86 (10) 5884 7901

Footnotes: Specifications are subject to change without notice

- 1. Requires HT windows for 500 K operation.
- 2. For water cooled compressors a suitable supply of coolant liquid is required as outlined in the user quide. For air cooled compressors please refer to suitable environmental requirements available in the user guide.
- 3. With blanks fitted, 6.5 K with full window set.

東京インスツルメンツ 大阪営業所: 〒532-0003 大阪府大阪市淀川区宮原4-1-46新大阪北ビ TOKYO INSTRUMENTS 中 https://www.tokyoinst.co.jp 図 sales@tokyoinst.co.jp

大阪営業所: 〒532-0003 大阪府大阪市淀川区宮原4-1-46 新大阪北ビル ◆06-6393-7411

403-3686-4711

▼ ■ Group Company - グローバルにネットワークを広げ、最先端の科学をお客様に提供 -



超高真空・極低温走査型プローブ顕微鏡 高速分光測定装置、クライオスタット

LOTIS TII

Nd:YAGレーザー、Ti:Sレーザー OPOレーザー

Enviro ESCA (準大気圧XPS)

本カタログに記載されている内容は、改良のため予告無く変更する場合があります。(製品の仕様、性能、価格などはカタログ発行当時のものです) 本カタログに記載されている内容の一部または全部を無断で転載することは禁止されております。

本カタログに記載されているメーカー名、製品名などは各社の商標または登録商標です。