

PhotoSonus M



See list of publications written by employing **PhotoSonus** series lasers



High Energy, Mobile, Tunable Wavelength Laser Source for Photoacoustic Imaging

PhotoSonus M

Following the demand for high output energies in the photoacoustic market for imaging larger volumes of tissue, PhotoSonus M, an updated high energy tunable laser source for photo-acoustic imaging, was introduced.

Time-tested Ekspla nanosecond pump laser, parametric oscillator, power supply and cooling unit are integrated in a single robust housing to provide mobility, ease of use and low maintenance cost. The highly flexible PhotoSonus M platform makes it easily integrated and used in a photoacoustic imaging system. It is fully motorized and computer controlled, with user trigger outputs and inputs and special options such as motorized switching between OPO signal and idler, motorized attenuator, internal energy meter and electromechanical output shutter.

Recently, a fast wavelength switching option was introduced that enables each laser pulse to have a different wavelength within the entire signal or idler range and at any sequence. This new feature, combining high pulse energy (up to 180 mJ) and wide wavelength tuning range (330 – 2300 nm) makes PhotoSonus M the irreplaceable imaging source for any photo acoustic system.

For even higher sample imaging depth and resolution a PhotoSonus M+, with up to 250 mJ maximum pulse energy, was introduced.

For convenience, the outputs of PhotoSonus M and PhotoSonus M+ lasers can be coupled with almost any type of fiber bundle.

330 – / 250 mJ / 10 Hz 2300 nm / 250 mJ / 20 Hz

Features

High up to **250 mJ** output energy

Wide tuning range from **330** to **2300 nm**

Ultra-wide OPO signal tuning range from **660** to **1320 nm**

10 Hz or **20 Hz** pulse repetition rate

Integrated pump laser, OPO and PSU in single mobile unit

Low maintenance cost

Fiber bundle connectors with safety interlock

Fast wavelength switching within entire signal or idler range between two consecutive pulses

Integrated energy meter (optional)

Motorized attenuator (optional)

Access to pump laser wavelengths 1064/532 nm (optional)

Learn more about PhotoSonus M www.ekspla.com

Rev. 240111



PhotoSonus M

Specifications ¹⁾

Model		PhotoSonus M-10	PhotoSonus M-20	PhotoSonus M+
OPO				
Wavelength range	Signal	660 – 1320 nm 660 – 1064 nm ²⁾		660 – 1064 nm ²⁾
	SH extension range (optional)	330 – 659 nm		330 – 530 nm (330 – 659 nm ³⁾)
	Idler (optional)	1065 – 2300 nm		
OPO output MAX pulse energy 4)		> 180 mJ	> 160 mJ	> 250 mJ
Pulse repetition rate		10 Hz	20 Hz	10 Hz
Scanning step	Signal	0.1 nm		
	ldler	1 nm		
Pulse duration ⁵⁾		3 – 5 ns		
Signal linewidth 6)		< 10 cm ⁻¹		
Typical signal beam diameter (1/e ²) 7)		7 ± 2 mm		9 ± 2 mm
Physical character	istics			
Unit size (W × L × H mm)		434 × 672 × 887 mm		
Operating require	ments			
Room temperature		18 – 27 °C		
Relative humidity		20 – 80 % (non-condensing)		
Power requirements ⁸⁾		208 or 240 VAC, single phase 50/60 Hz		
Power consumption		< 1.0 kVA	< 1.5 kVA	< 1.5 kVA
are subject to change without notice. The parameters marked typical are not specifications. They are indications of typical performance and will vary with each unit we manufacture. Unless stated otherwise all specifications are measured at 700 nm. ²¹ Optional signal extended range: 660 – 1320 nm. ³² When extended cignal cance is celected		 Measured at the free space output. See t for typical energy levels at different wave FWHM measured with photodiode featur time and 300 MHz bandwidth oscilloscop At 700 nm or higher wavelengths. Measured at the free space output at 700 adjusted as per request. Mains voltage should be specified when 	ilengths. ring 1 ns rise pe. 0 nm. Can be	DANGER: VISIBLE AND/OR INVISIBLE LASER RADIATION AVOID EVE OR SKIN EXPOSURE TO DIRECT, REFLECTED OR SCHTEED RADIATION CLASS 4 LASER PRODUCT

Performance

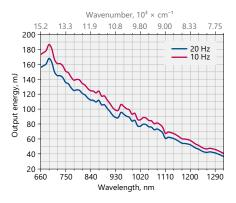
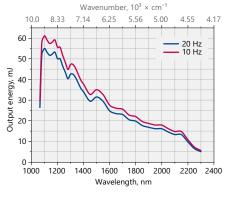
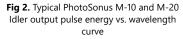


Fig 1. Typical PhotoSonus M-10 and M-20 Extended signal output pulse energy vs. wavelength curve





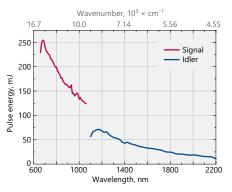
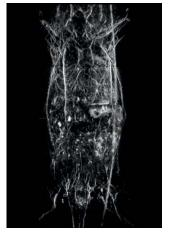


Fig 3. Typical PhotoSonus M+ signal and idler output pulse energy vs. wavelength curve



PhotoSonus M

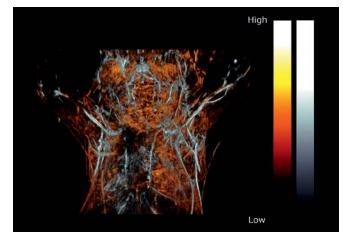
Sample Photoacoustic Images



Photoacoustic image of a mouse.



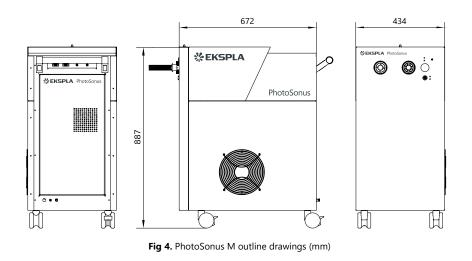
Photoacoustic image of the mouse liver.



Photoacoustic image of the upper torso and brain of a female mouse.

Courtesy of PhotoSound Technologies, Inc.

Drawings



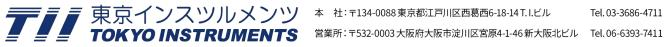
Ordering information

Note: Laser must be connected to the mains electricity all the time. If there will be no mains electricity for longer that 1 hour then laser (system) needs warm up for a few hours before switching on.

PhotoSonus M-10-IDL-SH-ATTN-H-EM-PD

Model	PD → footswitch laser emission control
M → Mobile version M+ → Mobile highest energy version	EM → OPO energy meter
(10 Hz only) Repetition rate: 10 \rightarrow 10 Hz 20 \rightarrow 20 Hz	H → 1064 nm pump wavelength output 2H → 532 nm pump wavelength output
$IDL \rightarrow idler option$	ATTN → OPO attenuator
OPO extension: SH \rightarrow OPO SH extension range	

 $R \rightarrow \text{extension range}$ ER $\rightarrow \text{extended OPO signal range (for M+ model only)}$



グローバルにネットワークを広げ、最先端の科学をお客様に提供 URL: https://www.tokyoinst.co.jp Mail: sales@tokyoinst.co.jp

TII Group Company

UNISOKU パパGroup 超高真空・極低温走査型プローブ顕微鏡 高速分光測定装置、クライオスタット

LOTIS TII Nd:YAGレーザー、Ti:Sレーザー OPOレーザー