PL2250 SERIES



PL2250 series lasers cost-effective design improves laser reliability and reduces running and maintenance costs.

Innovative design

The heart of the system is a diode pumped solid state (DPSS) master oscillator placed in a hermetically sealed monolithic block. The flashlamp pumped regenerative amplifier is replaced by an innovative diode pumped regenerative amplifier. Diode pumping results in negligible thermal lensing, which allows operation of the regenerative amplifier at variable repetition rates, as well as improved long-term stability and maintenance-free operation.

The optimized multiple-pass power amplifier is flashlamp pumped and is optimized for efficient amplification of pulse while maintaining a near Gaussian beam profile and low wavefront distortion. The output pulse energy can be adjusted in approximately 1% steps, at the same time as pulse-to-pulse energy stability remains less than 0.8% rms at 1064 nm. Angle-tuned KD*P and KDP crystals mounted in thermostabilised ovens are used for second, third and fourth

harmonic generation. Harmonic separators ensure the high spectral purity of each harmonic directed to different output ports.

Built-in energy monitors continuously monitor output pulse energy. Data from the energy monitor can be seen on the remote keypad or PC monitor. The laser provides several triggering pulses for synchronization of the customer's equipment. The lead or delay of the triggering pulse can be adjusted in 0.25 ns steps from the control pad or PC. Up to 1000 μ s lead of triggering pulse is available as a pretrigger feature.

Precise pulse energy control, excellent short-term and long-term stability, and up to 20 Hz repetition rate makes PL2250 series lasers an excellent choice for many demanding scientific applications.

Simple and convenient laser control

For customer convenience the laser can be operated from master device or personal computer through USB (VCP, ASCII commands), RS232 (ASCII commands) or LAN (REST API) interfaces or from remote control pad with backlit display that is easy to read even while wearing laser safety glasses.

Flash-Lamp Pumped Picosecond Nd:YAG Lasers

FEATURES

- ► Hermetically sealed DPSS master oscillator
- ▶ Diode pumped regenerative amplifier
- ► Flashlamp pumped power amplifier producing up to 100 mJ per pulse at 1064 nm
- ▶ **30 ps** pulse duration (20 ps optional)
- Excellent pulse duration stability
- ▶ Up to **20 Hz** repetition rate
- Streak camera triggering pulse with <10 ps jitter
- ► Excellent beam pointing stability
- Thermo-stabilized second, third, fourth and fifth harmonic generator options
- PC control via USB and LabVIEW™ drivers
- Remote control via keypad

APPLICATIONS

- ▶ Time resolved spectroscopy
- ▶ SFG/SHG spectroscopy
- Nonlinear spectroscopy
- ▶ OPG pumping
- ▶ Remote laser sensing
- Satellite ranging
- Other spectroscopic and nonlinear optics experiments



PL2250 SERIES

SPECIFICATIONS 1)

PICOSECOND LASERS

Model	PL2251A	PL2251B	PL2251C		
Pulse energy					
at 1064 nm	50 mJ ²⁾	80 mJ ²⁾	100 mJ		
at 532 nm ³⁾	25 mJ	40 mJ	50 mJ		
at 355 nm ⁴⁾	15 mJ	24 mJ	30 mJ		
at 266 nm ⁵⁾	7 mJ	10 mJ	12 mJ		
at 213 nm ⁶⁾	inquire	inquire	inquire		
Pulse energy stability, (StdDev.) 7)		'			
at 1064 nm	< 0.8 %				
at 532 nm	<1.0 %				
at 355 nm	< 1.1 %				
at 266 nm	< 1.2 %				
Pulse duration (FWHM) 8)	30 ± 3 ps				
Pulse duration stability 9)	± 1.0 ps				
Repetition rate	20 or 10 Hz		10 Hz		
Polarization	linear, vertical, >99 %				
Pre-pulse contrast	>200:1 (peak-to-peak with respect to residual pulses)				
Optical pulse jitter	internal / external				
Internal triggering regime 10)	<50 ps (StdDev) with respect to TRIG1 OUT pulse				
External triggering regime 11)	~3 ns (StdDev) with respect to SYNC IN pulse				
SYNC OUT pulse jitter 10)	-500 50 ns				
SYNC OUT pulse delay 12)	-500 50 ns				
Beam divergence ¹³⁾	< 0.5 mrad				
Beam pointing stability 14)	≤ 20 µrad				
Beam diameter ¹⁵⁾	~ 8 mm	~10 mm	~12 mm		
Typical warm-up time	30 min				
PHYSICAL CHARACTERISTICS					
Laser head size (W × L × H)	$456 \times 1233 \times 249$ mm ± 3 mm (for PL2251A, B with harmonic and C models) $456 \times 1031 \times 249$ mm ± 3 mm (for PL2251A, B models without harmonic)				
Electric cabinet size (W × L × H)	550×600×550 ±3 mm (19" standard, MR-9)				
Umbilical length	2.5 m				
OPERATING REQUIREMENTS					
Water consumption (max 20 °C)	water cooled, water consumption (max. 20 °C), <8 l/min, 2 bar				
Room temperature	22 ± 2 °C				
Relative humidity	20-80 % (non-condensing)				
Power requirements ¹⁶⁾	single phase, 200–240 V AC, 16 A, 50/60 Hz				
Power ¹⁷⁾	< 1.5 kVA	< 2.5 kVA	< 2.5 kVA		

- Due to continuous improvement, all specifications are subject to change without notice. Parameters marked typical are not specifications. They are indications of typical performance and will vary with each unit we manufacture. Unless stated otherwise, all specifications are measured at 1064 nm and for basic system without options.
- PL2251B-20 has 70 mJ at 1064 nm output energy. Inquire for these energies at other wavelengths.
- ³⁾ For -SH option. Outputs are not simultaneous. Please inquire for pulse energies at other wavelengths.
- 4) For -TH option. Outputs are not simultaneous. Please inquire for pulse energies at other wavelengths.
- 5) For -FH option. Outputs are not simultaneous. Please inquire for pulse energies at other wavelengths.
- 6) For PL2250 series laser with custom -FiH option.

- Averaged from pulses, emitted during 30 sec time interval.
- FWHM. Inquire for optional pulse durations in 20 – 90 ps range. Pulse energy specifications may differ from indicated here.
- ⁹⁾ Measured over 1 hour period when ambient temperature variation is less than ±1 °C.
- With respect to TRIG1 OUT pulse. <10 ps jitter is provided with PRETRIG standard feature.
- 11) With respect to SYNC IN pulse.
- ¹²⁾ TRIG1 OUT lead or delay can be adjusted with 0.25 ns steps in specified range.
- ¹³⁾ Average of X- and Y-plane full angle divergence values measured at the 1/e² level at 1064 nm.
- Beam pointing stability is evaluated from fluctuations of beam centroid position in the far field
- ¹⁵⁾ Beam diameter is measured at 1064 nm at the 1/e² point.



- Three phase 208 or 380 VAC mains are required for 50 Hz versions.
- ¹⁷⁾ For 10 Hz version.

If laser is optimised for pumping parametrical generator, maximum output energy may be different than specified for stand alone application.



OPTIONS

▶ Option P20 provides 20 ps ± 10% output pulse duration. Pulse energies are 30% lower in comparison to the 30 ps pulse duration version. Linewidth <2 cm⁻¹ at 1064 nm. See table below for pulse energy specifications:


Model	PL2251A-10	PL2251B-10	PL2251C -10
1064 nm	35 mJ	60 mJ	80 mJ
532 nm	17 mJ	30 mJ	40 mJ
355 nm	12 mJ	18 mJ	24 mJ
266 nm	5 mJ	8 mJ	10 mJ

▶ Option P80 provides 80 ps ±10% output pulse duration. Pulse energy specifications as below:

Model	PL2251A	PL2251B	PL2251C
Pulse energy at 1064 nm	70 mJ	100 mJ	160 mJ

▶ Option PLL allows locking the master oscillator pulse train repetition rate to an external RF generator, enabling precise external triggering with low jitter. Inquire for more information.

BEAM PROFILE



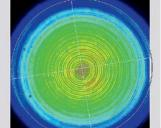
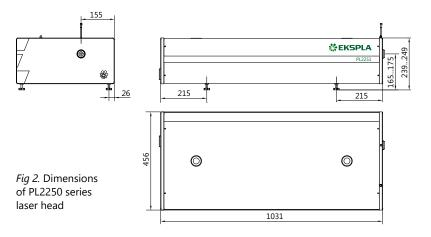



Fig 1. Typical near field output beam profile of PL2250 series laser

OUTLINE DRAWINGS



ORDERING INFORMATION

Note: Laser must be connected to the mains electricity all the time. If there will be no mains electricity for longer that 1 hour then laser (system) needs warm up for a few hours before switching on.





本 社:〒134-0088 東京都江戸川区西葛西 6-18-14 T.I.ビル

TEL: 03-3686-4711 FAX: 03-3686-0831

大阪営業所:〒532-0003 大阪市淀川区宮原 4-1-46 新大阪北ビル

TEL: 06-6393-7411 FAX: 06-6393-7055